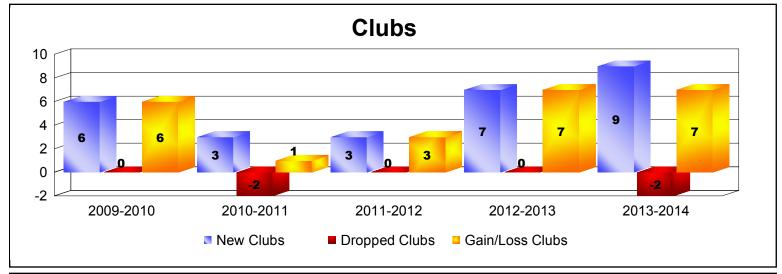
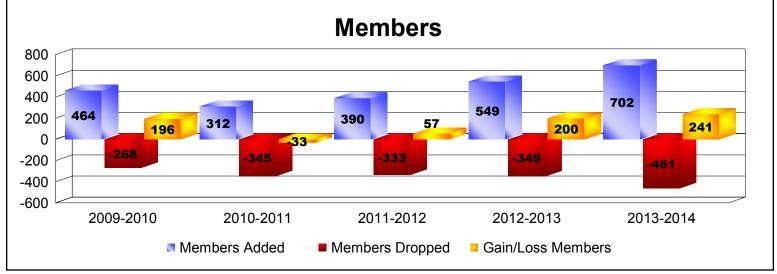
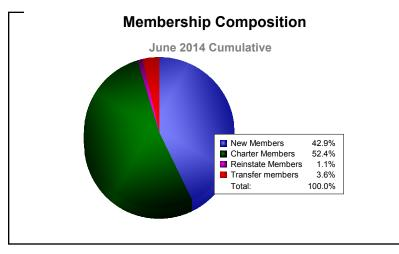
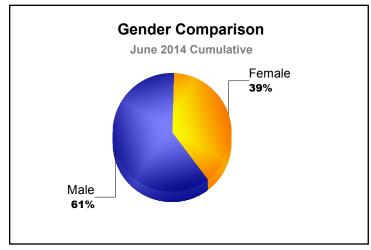
District 2 S4 As of June 2014 Cumulative

Year	New Clubs	Dropped Clubs	Gain/ Loss Clubs	New Members	Charter Members	Reinstate Members	Transfer Members	Total Member Added	Total Members Dropped	Gain/ Loss Members
2009-2010	6	0	6	234	210	14	6	464	-268	196
2010-2011	3	-2	1	208	90	9	5	312	-345	-33
2011-2012	3	0	3	272	97	13	8	390	-333	57
2012-2013	7	0	7	268	260	13	8	549	-349	200
2013-2014	9	-2	7	301	368	8	25	702	-461	241
Average	6	-1	5	257	205	11	10	483	-351	132









MBR0065 Page 1 of 1 9/2/2014 12:28:15PM